
Count on it





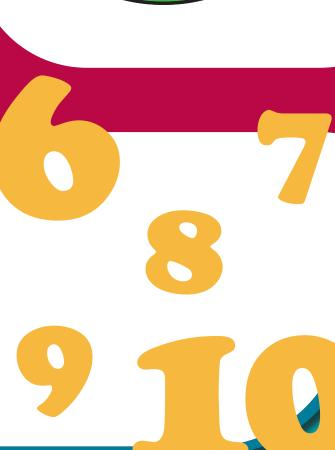


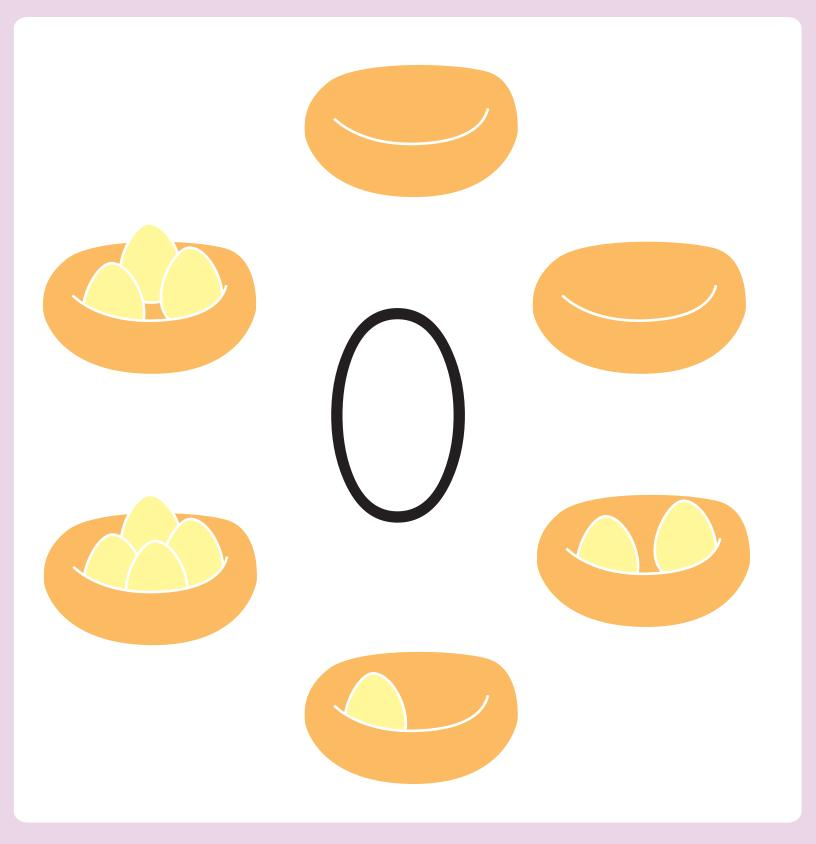


Table of Contents

Count On It!

The Number 0 All About the Number 1 The Number 2 The Number 3 Four All About the Number 5 Color Six Lollypops The Number 7 Eight All About the Number 9 The Number 10 Find the Pairs Color by Dots Sweet Shop: Shape Counting Count, Draw and Color Let's Count! Fruit Let's Count! Jewels Let's Count! Sports Color the Cupcakes: Counting

Certificate of Completion



Count the number of eggs in each nest, touching each egg as you say the number. Draw a line from the number 0 to the nests with 0 eggs.






Trace the dotted lines on the number I. Then write your own I next to it! Repeat.

Circle the things you can find in which there are only I of each.

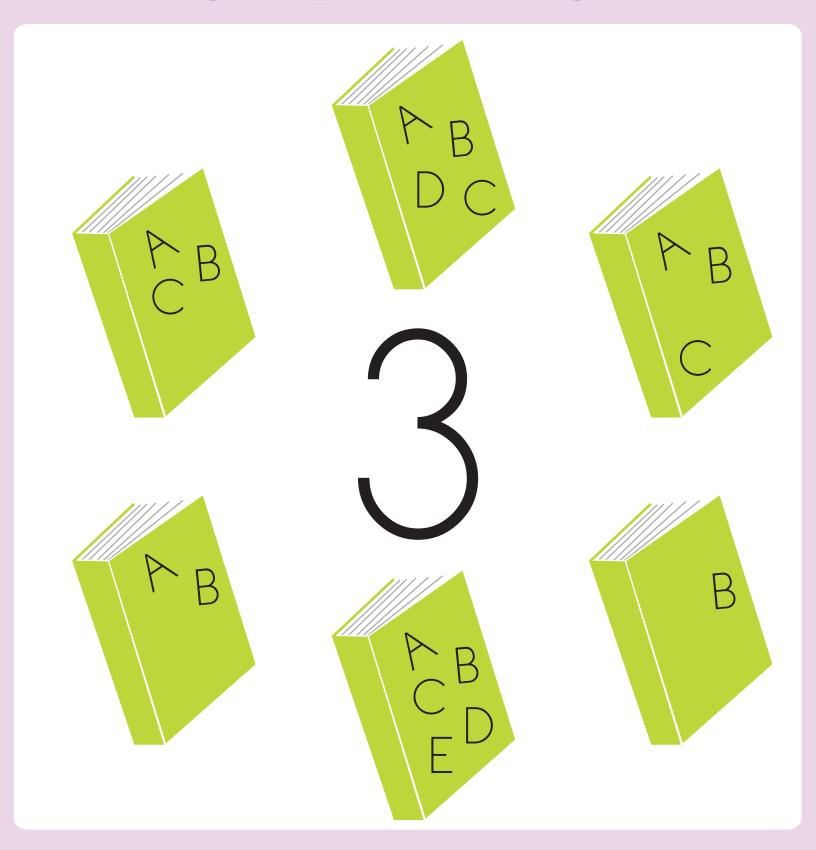


Color in the fun stuff below. There is a number I in each drawing. Can you find them all?





Count the number of cookies on each plate, touching each cookie as you say the number. Draw a line from the number 2 to the plates with 2 cookies.




Count the number of letters on each book, touching each letter as you say the number. Draw a line from the number 3 to the books with 3 letters.



This is the number 4.

There are 4 ducks at the farm. Color the ducks.

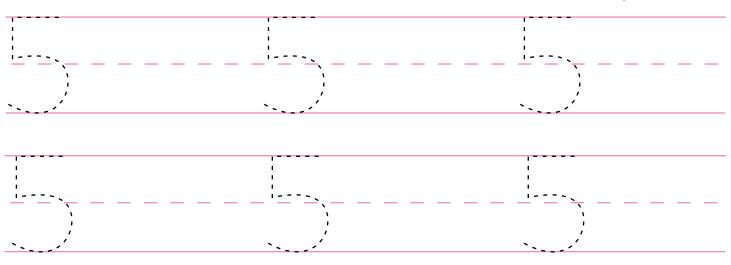



Trace the number 4.






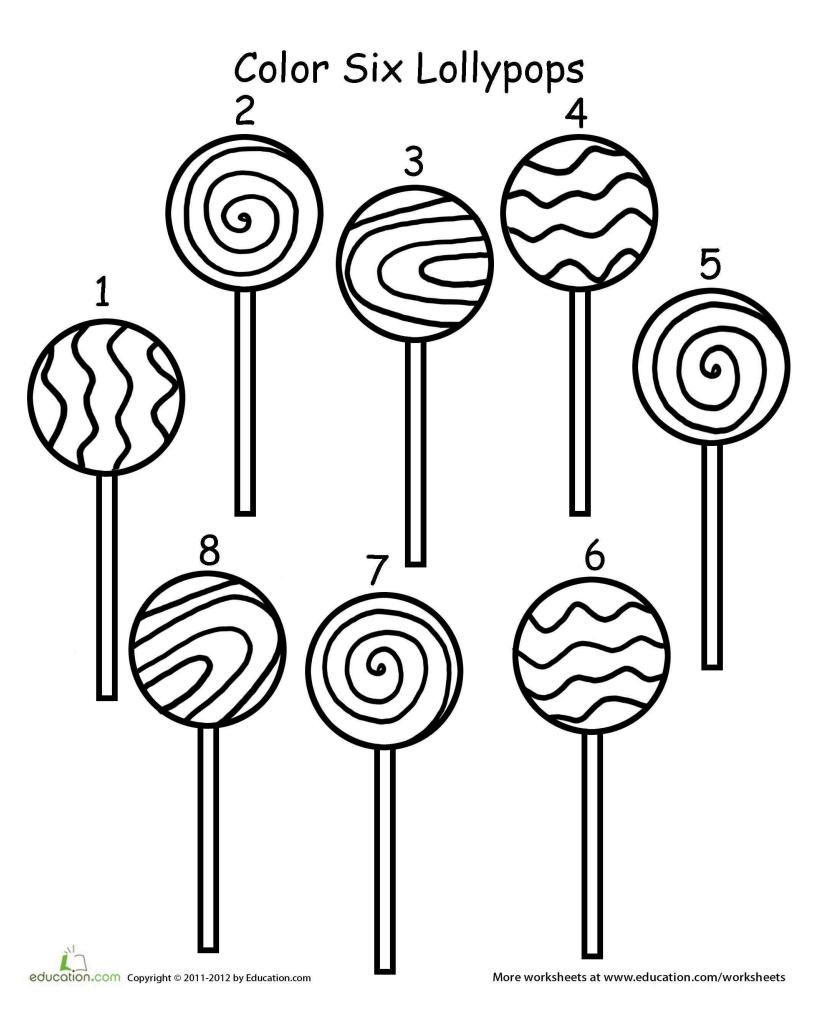
Trace the dotted lines on the number 5. Then write your own 5 next to it! Repeat.





Color in the fun art below. There is a number 5 in each drawing. Can you find them all?








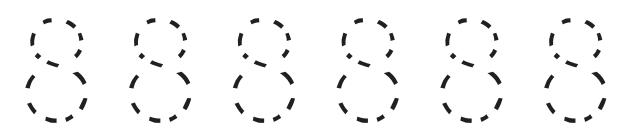
Count the number of coins in each jar, touching each coin as you say the number. Draw a line from the number 7 to the jars with 7 coins.



This is the number 8.

There are 8 crabs in the sea. Color the crabs.





Trace the number 8.




Trace the dotted lines on the number 9. Then write your own 9 next to it! Repeat.







Color in the fun art below. There is a number 9 in each drawing. Can you find them all?






Count the number of sprinkles on each donut, touching each sprinkle as you say the number. Draw a line from the number 10 to the donuts with 10 sprinkles. Created by: education.com www.education.com/worksheets

Find the Pairs

Can you find the pairs in the picture? I just found a pair of eggs. Find the other pairs.




Parent tip: Talk to your child about pairs of things, like a pair of earrings, and ask your child to think of others. You can also talk about animals and their homes.

Color by Dots


Color the picture using the key to find out what color goes with each group of dots.

• blue	: white	purple
:: green	:· brown	pink



Sweet Shop

There are circles, half circles, and squares hidden in this picture. Count them and write down the total number of each shape.




There are circles.


There are _____ half circles.

There are _____ squares.

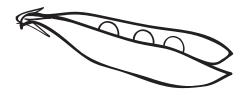
COUNT, DRAW AND COLOR)



How many windows do you see ?....




Draw 4 windows on the plane.



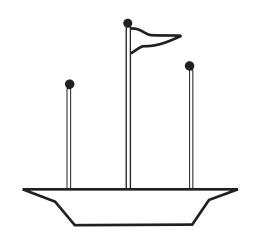
How many peas do you see?



Draw 2 peas inside the pod.




How many sails do you see?



Draw 3 sails on this ship.



How many leaves do you see?




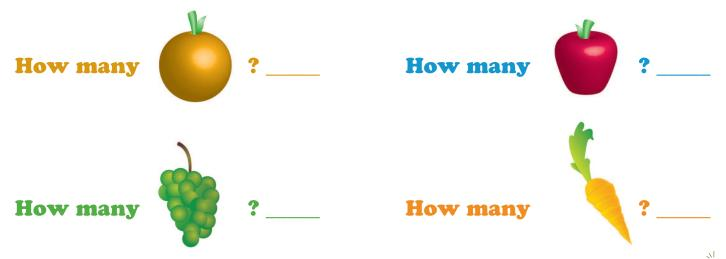
Draw 6 leaves on this stem.



Let's Count!


Count each kind of fruit and fill your answers in below.





Let's Count

Count each kind of jewel and fill your answers in below.



How many



?____

How many



?

How many



?____

How many



?____

How many



?____

Let's Count!

Count each kind of ball and fill your answers in below.



How many



?____

How many



?____

How many



?____

How many



?____

Color the Cupcakes and Match the Number!

